


TRIANGLE POINTS CORRECTION

We've adjusted our figs to demonstrate how to make a Triangle Points block in our 50 Block Designs coverbook – the instructions remain unchanged.

Right sides together



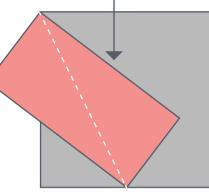


Fig 2

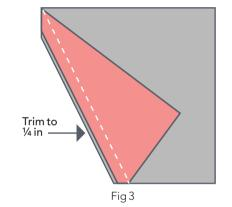
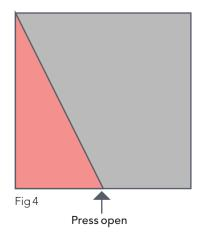
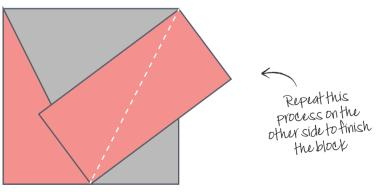


Fig 1





WWW.LOVEPATCHWORKANDQUILTING.COM