

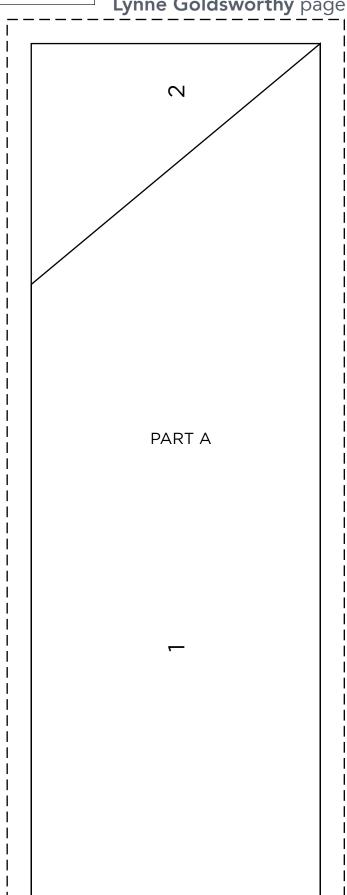
Templates Issue 12

PRINT AT 100% SIZE

When printed at the correct size, this box will measure 1in / 26mm square

SCRAPPY SCHOOLHOUSE

Lynne Goldsworthy page 22



ROOF TEMPLATE

ACTUAL SIZE

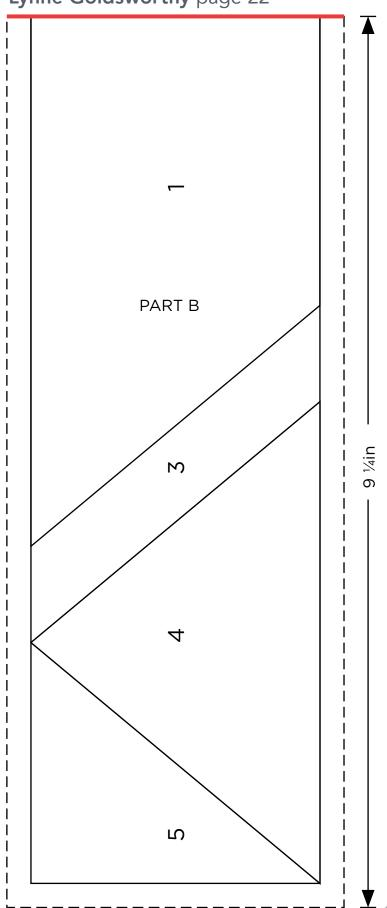
Cut both parts and join at red lines.



When printed at the correct size, this box will measure 1in / 26mm square

SCRAPPY SCHOOLHOUSE

Lynne Goldsworthy page 22



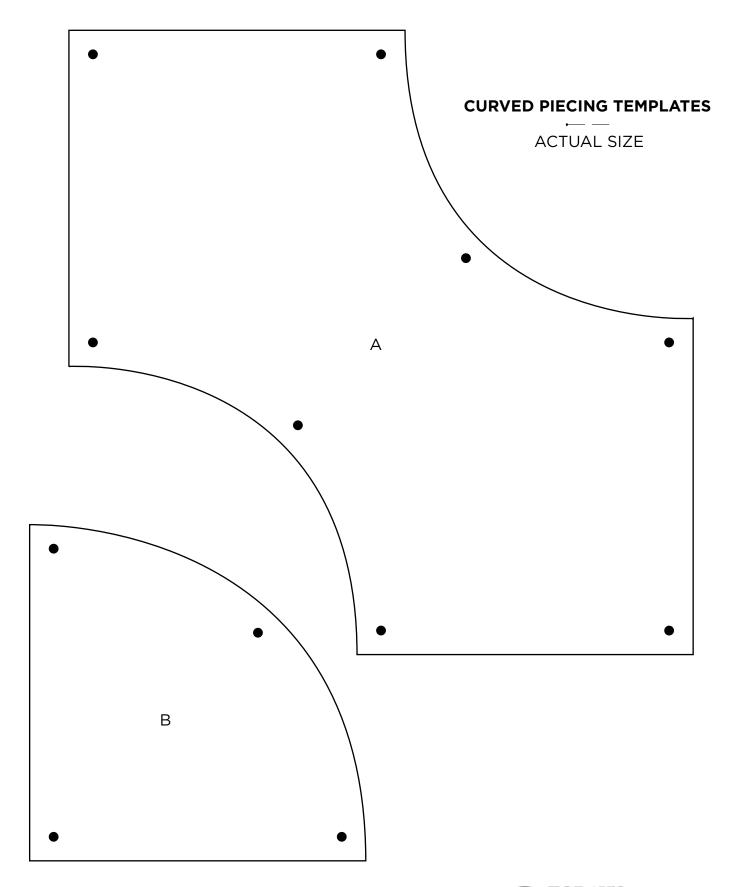
Thank you for making this project from Today's Quilter. The copyright for these templates belongs to the designer of the project. Please don't re-sell or distribute their work without permission. Please do not make any part of the templates or instructions available to others through your website or a third party website, or copy it multiple times without our permission. Copyright law protects creative work and unauthorised copying is illegal. We appreciate your help.



When printed at the correct size, this box will measure lin / 26mm square

TRANQUIL WAVES

Carolyn Forster page 40






When printed at the correct size, this box will measure lin / 26mm square

FLOWER POWER

Pam & Nicky Lintott page 51

FLOWER CENTRE TEMPLATE

ACTUAL SIZE





When printed at the correct size, this box will measure lin / 26mm square

BLOCK OF THE MONTH

Jen Kingwell page 87

DIAMOND TEMPLATE

ACTUAL SIZE

PLEASE NOTE: BLOCK OF THE MONTH TEMPLATES DO NOT INCLUDE SEAM ALLOWANCES

