

# Templates Issue 23

PRINT AT 100% SIZE

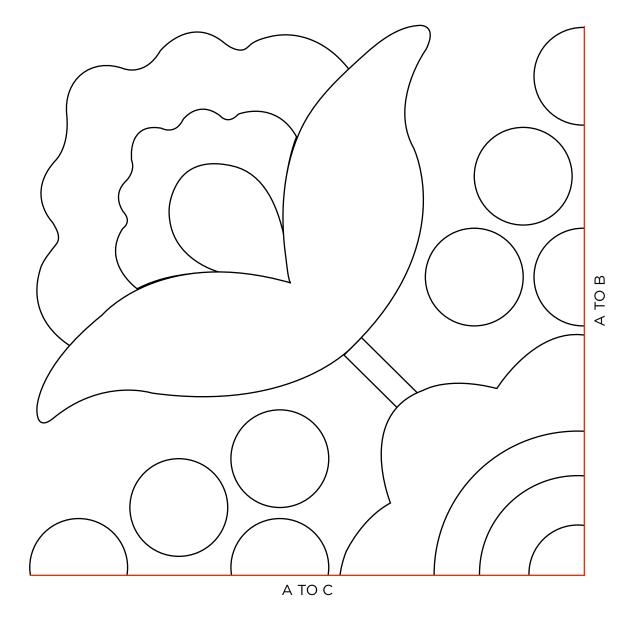
# BLOSSOM & SHINE Sharon Keightley page 73

#### **APPLIQUÉ TEMPLATES**

**ACTUAL SIZE** 

**PLEASE NOTE:** Cut out the individual shapes for templates, add ½in seam allowances when cutting the fabric.

MILLY'S GARDEN PART A





### **BLOSSOM & SHINE**

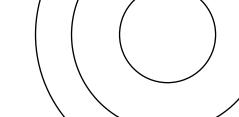
Sharon Keightley page 73

#### **APPLIQUÉ TEMPLATES**


**ACTUAL SIZE** 

PLEASE NOTE: Cut out the individual shapes for templates, add ¼in seam allowances when cutting the fabric.

MILLY'S GARDEN PART B



AUNT BESSY'S SPARKLE





Thank you for making this project from Today's Quilter. The copyright for these templates belongs to the designer of the project. Please don't re-sell or distribute their work without permission. Please do not make any part of the templates or instructions available to others through your website or a third party website, or copy it multiple times without our permission. Copyright law protects creative work and unauthorised copying is illegal. We appreciate your help.

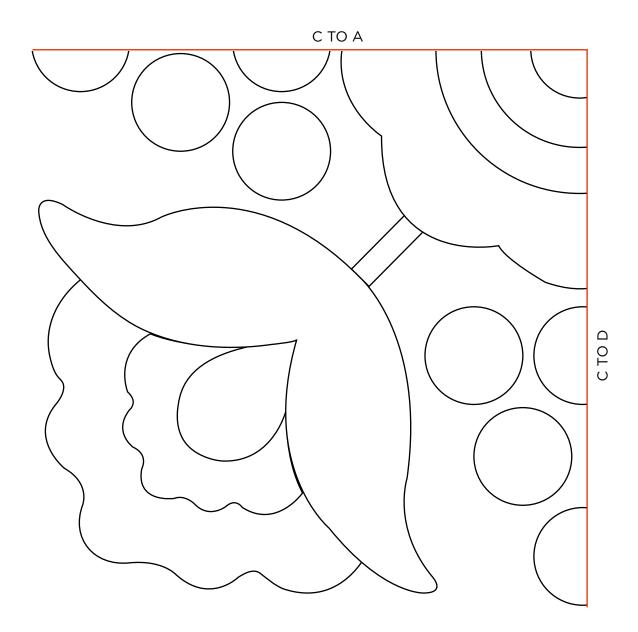
# BLOSSOM & SHINE Sharon Keightley page 73

#### **APPLIQUÉ TEMPLATES**

#### **ACTUAL SIZE**

**PLEASE NOTE:** Cut out the individual shapes for templates, add ¼in seam allowances when cutting the fabric.

#### MILLY'S GARDEN PART C






# BLOSSOM & SHINE Sharon Keightley page 73

#### **APPLIQUÉ TEMPLATES**

#### **ACTUAL SIZE**

**PLEASE NOTE:** Cut out the individual shapes for templates, add ½in seam allowances when cutting the fabric.

#### MILLY'S GARDEN PART D

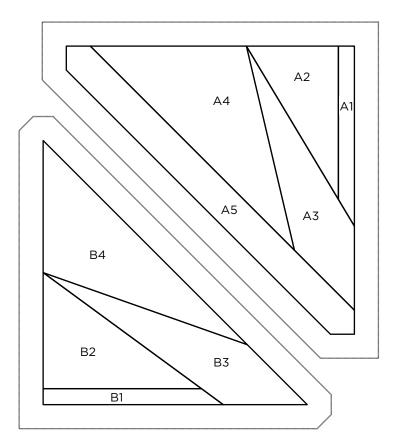


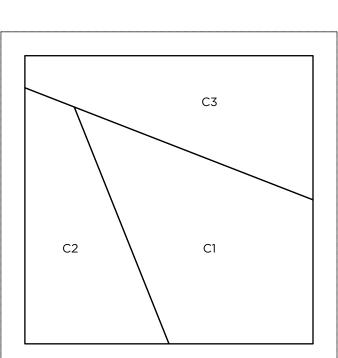


# BLOCK OF THE MONTH Jo Avery page 81

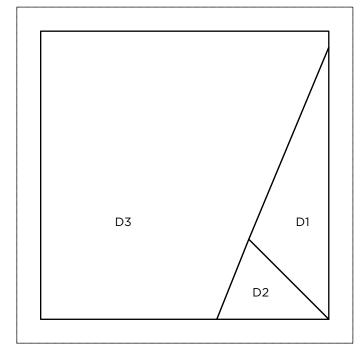
#### **FOUNDATION PIECING TEMPLATES**

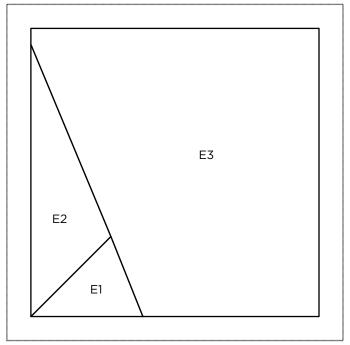
ACTUAL SIZE Includes seam allowances





**MAIN BLOCK** 





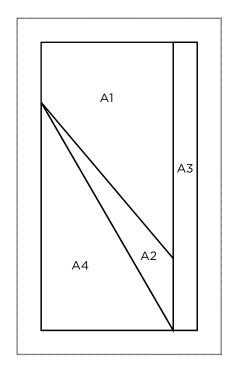


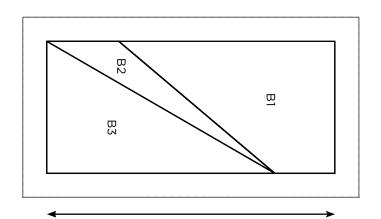
### BLOCK OF THE MONTH Jo Avery page 81

#### **FOUNDATION PIECING TEMPLATES**

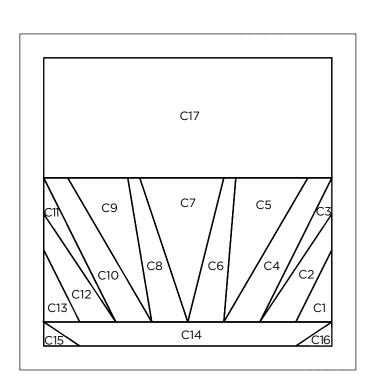
ACTUAL SIZE Includes seam allowances

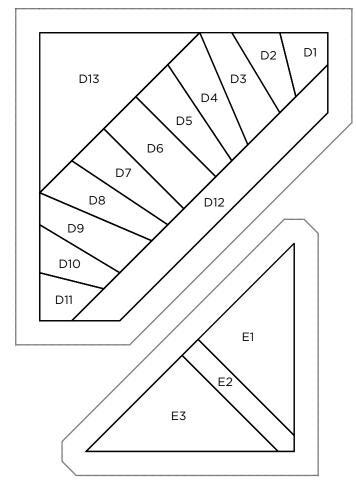
#### **VARIATION BLOCK**





3 inch (without seam allowance)





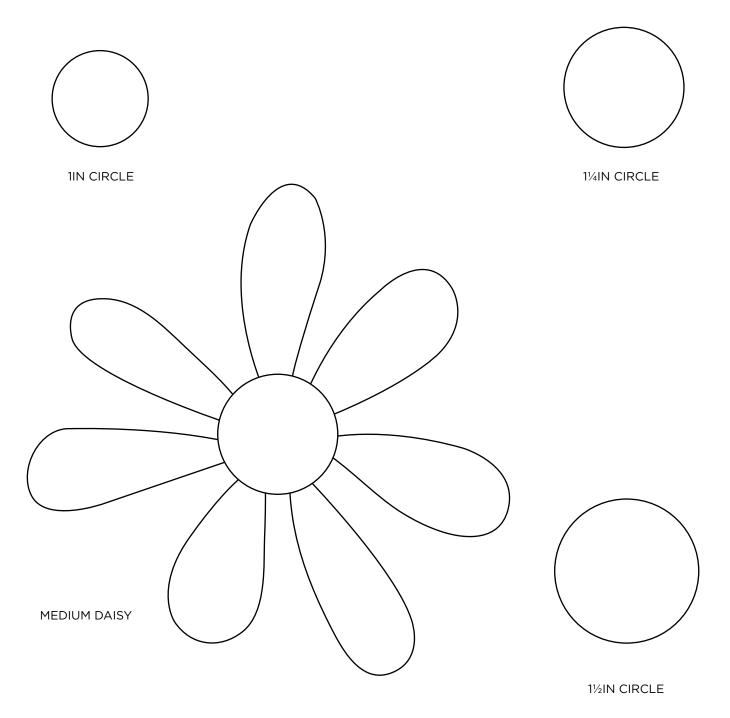


#### **APPLIQUÉ TEMPLATES**

#### **ACTUAL SIZE**

PLEASE NOTE: Appliqué templates DO NOT include seam allowances

Use a combination of these to build up your appliqué design, referring to the project diagrams






#### **APPLIQUÉ TEMPLATES**

**ACTUAL SIZE** 

PLEASE NOTE: Appliqué templates DO NOT include seam allowances

Use a combination of these to build up your appliqué design, referring to the project diagrams






#### **APPLIQUÉ TEMPLATES**

**ACTUAL SIZE** 

PLEASE NOTE: Appliqué templates DO NOT include seam allowances

Use a combination of these to build up your appliqué design, referring to the project diagrams





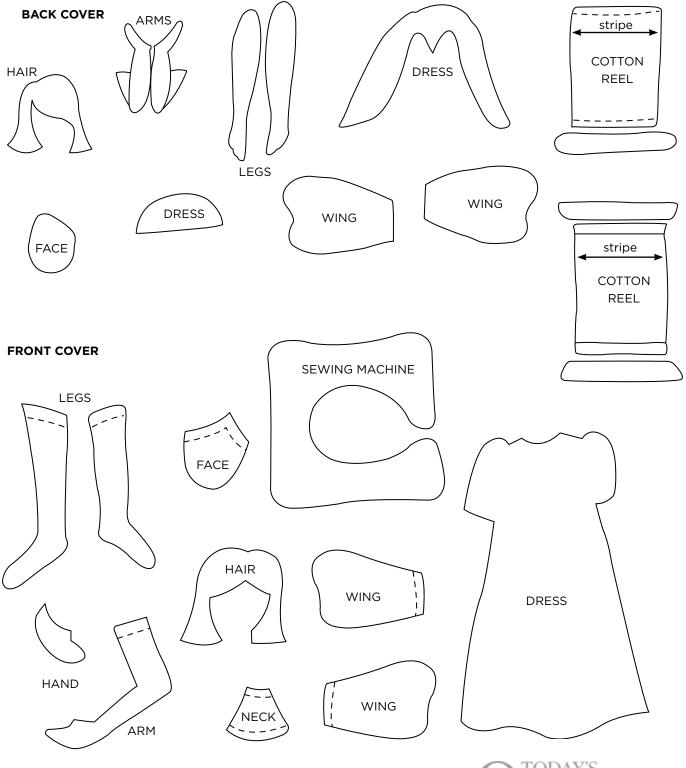
### QUILTER'S FRIEND

Mandy Shaw page 62

#### **APPLIQUÉ TEMPLATES**

#### **ACTUAL SIZE**

**PLEASE NOTE:** Appliqué templates DO NOT include seam allowances and have been reversed where necessary



Thank you for making this project from Today's Quilter. The copyright for these templates belongs to the designer of the project. Please don't re-sell or distribute their work without permission. Please do not make any part of the templates or instructions available to others through your website or a third party website, or copy it multiple times without our permission. Copyright law protects creative work and unauthorised copying is illegal. We appreciate your help.




# QUILTER'S FRIEND Mandy Shaw page 62

#### **APPLIQUÉ AND POCKET TEMPLATES**

#### **ACTUAL SIZE**

**PLEASE NOTE:** Appliqué templates DO NOT include seam allowances and have been reversed where necessary





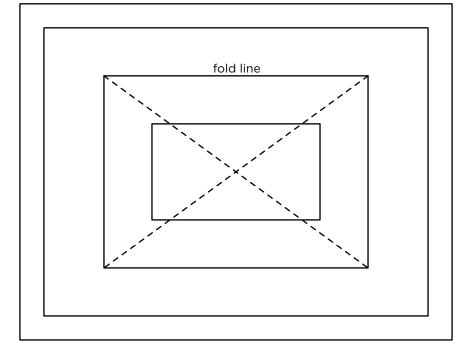


PHOTO HOLDER

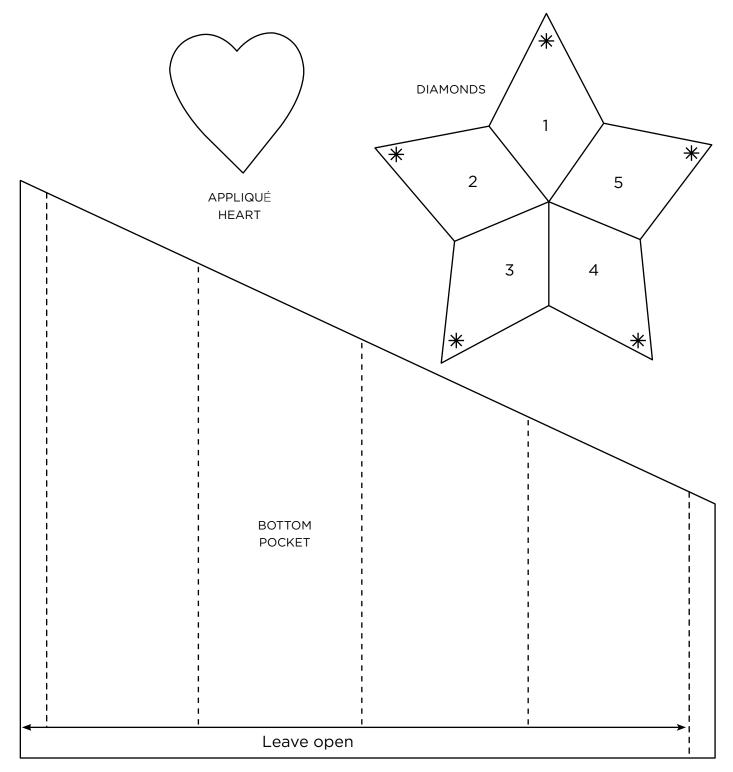


### QUILTER'S FRIEND

Mandy Shaw page 62

#### **APPLIQUÉ AND POCKET TEMPLATES**

#### **ACTUAL SIZE**

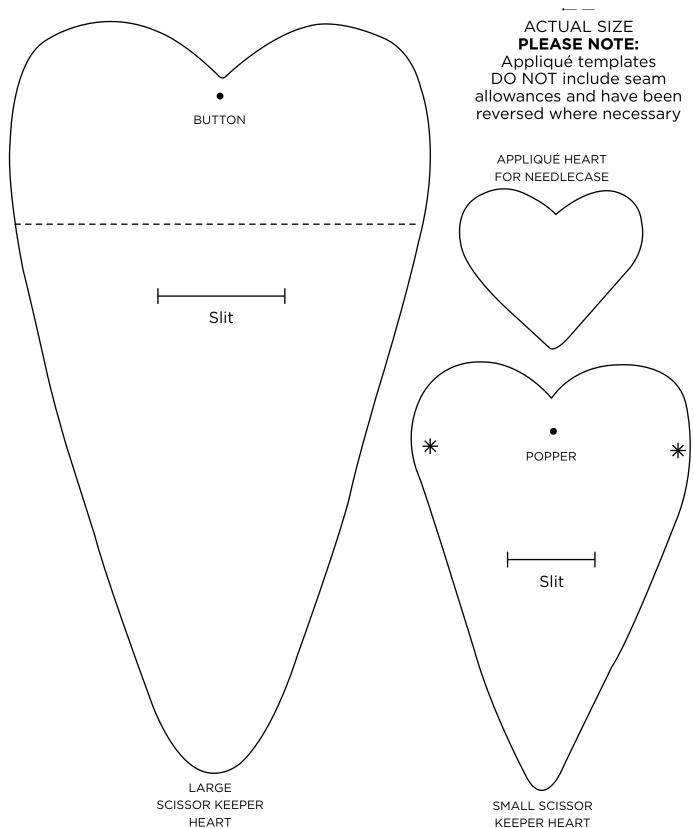




### QUILTER'S FRIEND

Mandy Shaw page 62

### APPLIQUÉ AND POCKET TEMPLATES



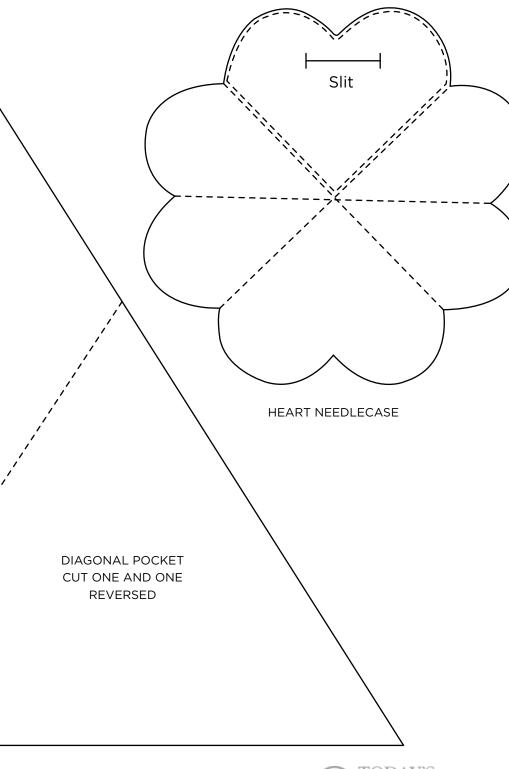


### QUILTER'S FRIEND

Mandy Shaw page 62

#### **APPLIQUÉ AND POCKET TEMPLATES**

**ACTUAL SIZE** 

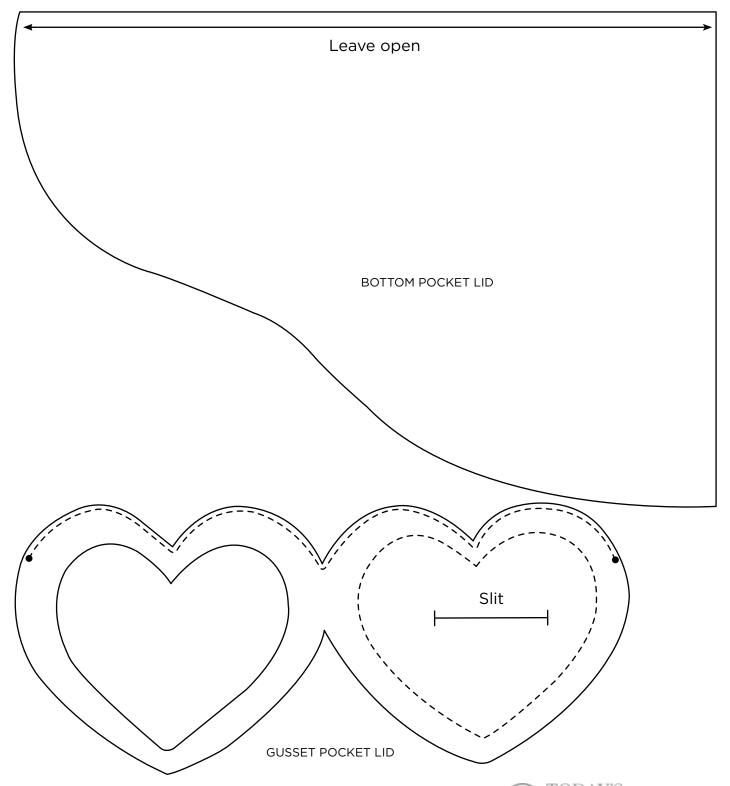




# QUILTER'S FRIEND Mandy Shaw page 62

#### **APPLIQUÉ AND POCKET TEMPLATES**

#### **ACTUAL SIZE**





# QUILTER'S FRIEND Mandy Shaw page 62

#### **APPLIQUÉ AND POCKET TEMPLATES**

**ACTUAL SIZE** 

