

*Template*MIDNIGHT BLUE

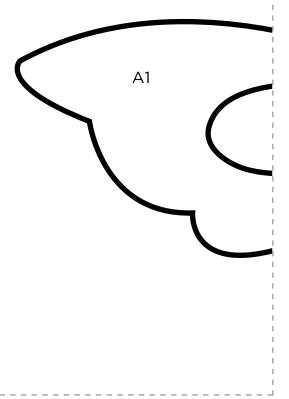
PRINT AT 100% SIZE

Join parts along dotted lines to complete pattern. Trace off individual shapes for appliqué. NOTE: Raw edge appliqué shapes do not include seam allowances. Letters A1, B2, etc. indicate fabric placement used in Alice Garrett's quilt, but feel free to use your own fabric choices.

When printed at the correct size, this box will measure 1in / 26mm square

Join Part A to Part B


MIDNIGHT BLUE **PART A**



Join Part A to Part G



MIDNIGHT BLUE **PART B**




Join Part B to Part A

Join Part B to Part H

OTODAY'S
UILTER
Conta based for quita for year have


MIDNIGHT BLUE **PART C**



Join Part C to Part I




MIDNIGHT BLUE **PART D**




Join Part D to Part J






Join Part E to Part K











Join Part G to Part M


OUILTER Contributed of suits for was form

Join Part H to Part N

QUILTER

Join Part H to Part G

Join Part I to Part C




Join Part I to Part O

OTODAY'S
UILTER
Conta based for quita for year have

Join Part J to Part P

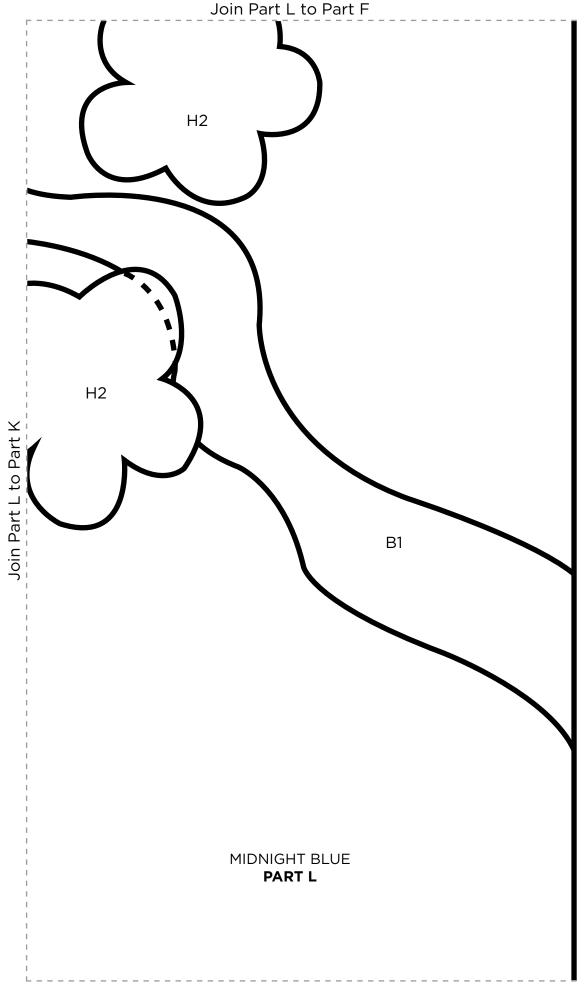




MIDNIGHT BLUE **PART K**

Join Part K to Part Q

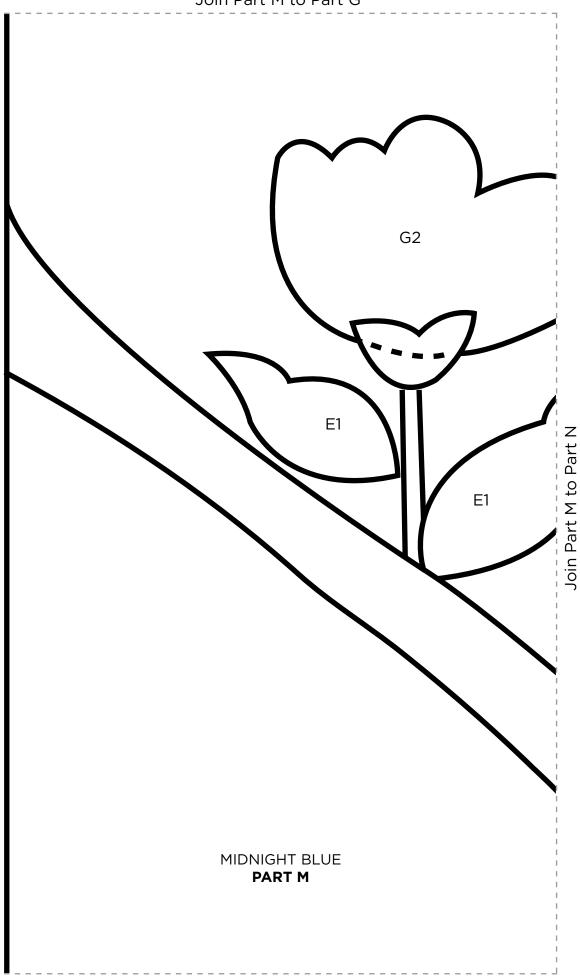




Join Part L to Part R



Join Part M to Part G

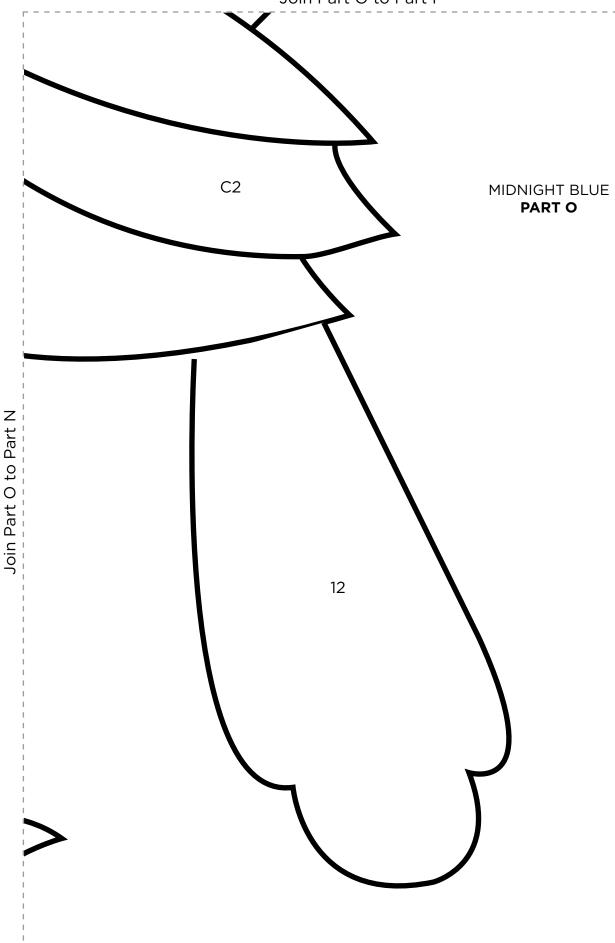


Join Part M to Part S




Join Part N to Part T

OTODAY'S
UILTER
Conta based for quita for year have

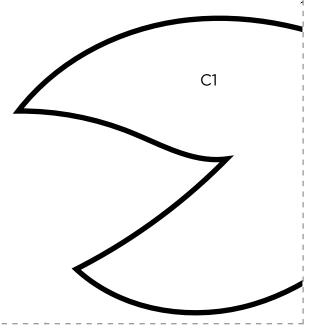


Join Part O to Part U






MIDNIGHT BLUE **PART P**



Join Part P to Part Q

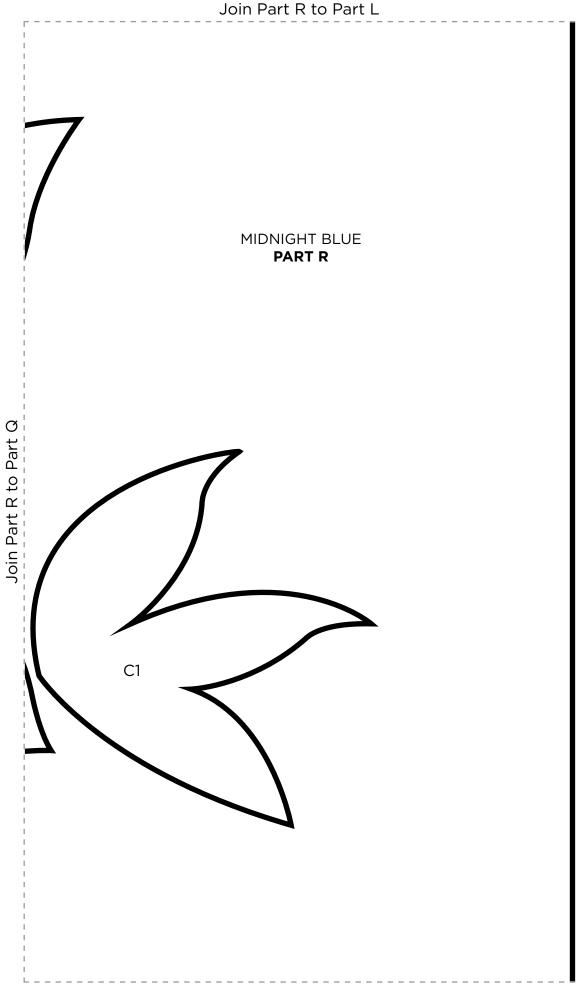
Join Part P to Part V

OUILTER Coate Search of with few year horse



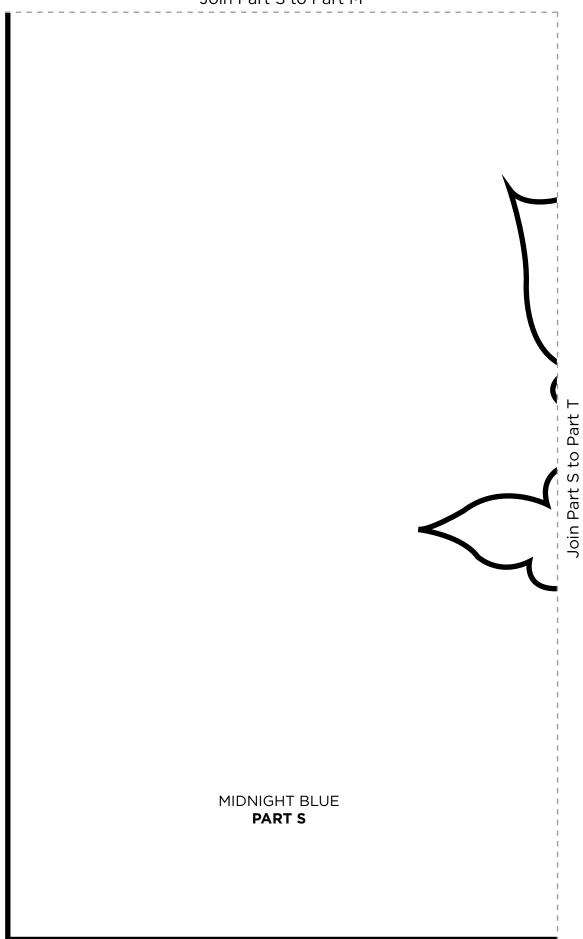
Join Part Q to Part W

OTODAY'S UILTER Conta based for quita for year base



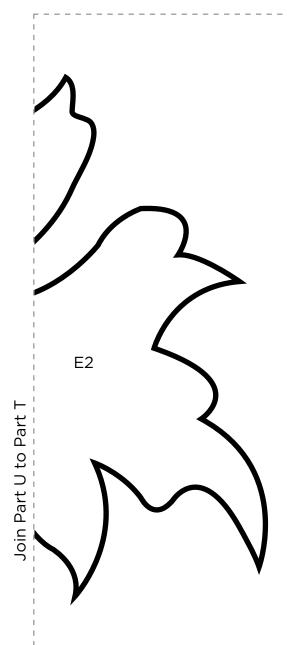
Join Part R to Part X












MIDNIGHT BLUE **PART U**







Join Part X to Part R

