

*Templates* Issue 46

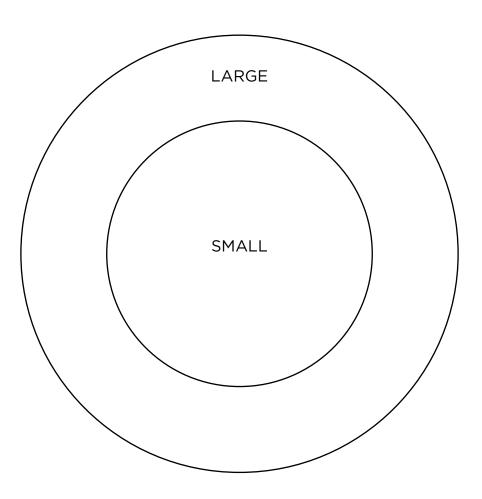
PRINT AT 100% SIZE





#### **APPLIQUÉ CIRCLES TEMPLATES**

ACTUAL SIZE PLEASE NOTE: Appliqué templates do NOT include seam allowances





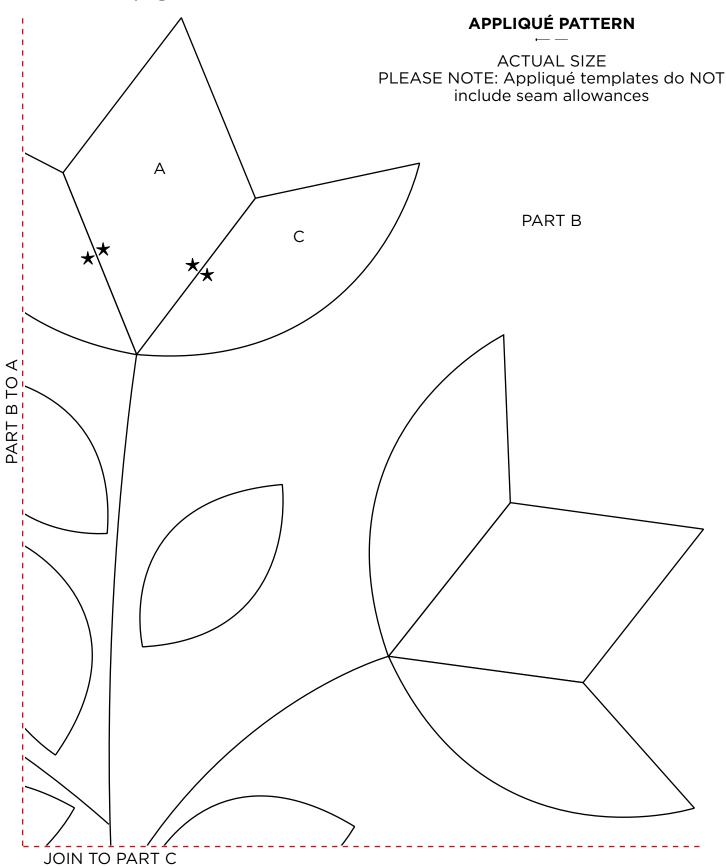
THE COLOURS OF CORA LYN

**by Lisa Kerr and Louise Lott of Max & Louise Pattern Co.** page 63

# **APPLIQUÉ PATTERN** ACTUAL SIZE PLEASE NOTE: Appliqué templates do NOT include seam allowances PART A В ш PART A TO

### THE COLOURS OF CORA LYN

**by Lisa Kerr and Louise Lott of Max & Louise Pattern Co.** page 63



Thank you for making this project from Today's Quilter. The copyright for these templates belongs to the designer of the project. Please don't re-sell or distribute their work without permission. Please do not make any part of the templates or instructions available to others through your website or a third party website, or copy it multiple times without our permission. Copyright law protects creative work and unauthorised copying is illegal. We appreciate your help.

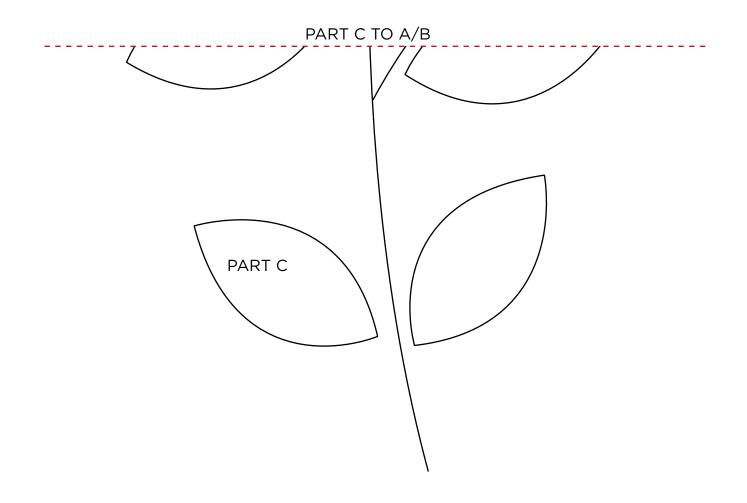
OULTER Control for for the second sec



**by Lisa Kerr and Louise Lott of Max & Louise Pattern Co.** page 63

#### **APPLIQUÉ PATTERN**

ACTUAL SIZE PLEASE NOTE: Appliqué templates do NOT include seam allowances

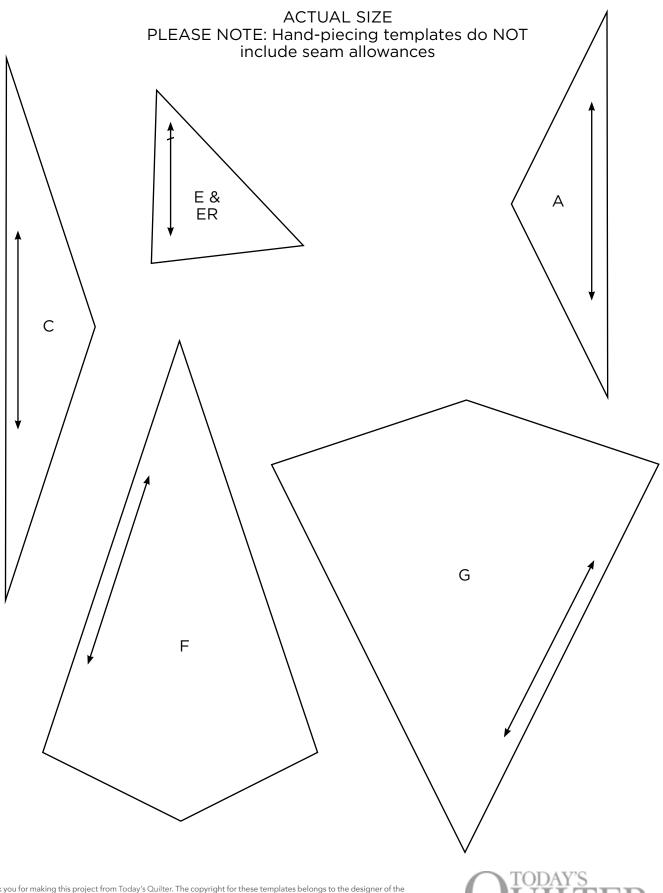




# BLOCK OF THE MONTH

by Carolyn Forster page 83

#### HAND PIECING TEMPLATES

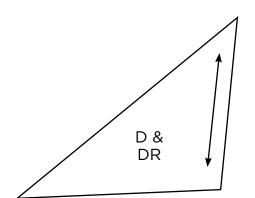


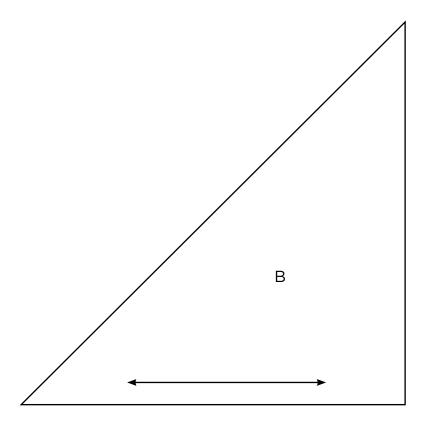
# BLOCK OF THE MONTH

by Carolyn Forster page 83

#### HAND PIECING TEMPLATES

ACTUAL SIZE PLEASE NOTE: Hand-piecing templates do NOT include seam allowances





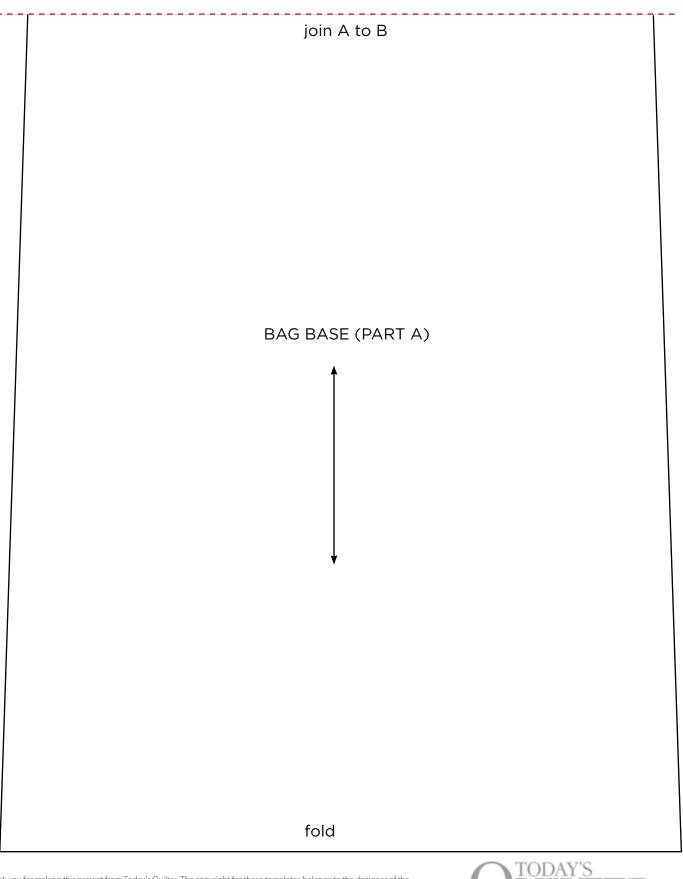


# BLOCK OF THE MONTH

by Carolyn Forster page 83

#### **BAG TEMPLATES**

ACTUAL SIZE Includes seam allowances





by Carolyn Forster page 83

#### **BAG TEMPLATES**

ATCTUAL SIZE Includes seam allowances

\_\_\_\_\_ - join B to A BAG BASE (PART B) top edge TODAY'S

BLOCK OF THE MONTH When printed at the correct size, this box by Carolyn Forster page 83 will measure 1in / 26mm square **BAG TEMPLATES** ACTUAL SIZE Includes seam allowances ഥ **BAG SIDE** join A to (PART A) fold

Thank you for making this project from Today's Quilter. The copyright for these templates belongs to the designer of the project. Please don't re-sell or distribute their work without permission. Please do not make any part of the templates or instructions available to others through your website or a third party website, or copy it multiple times without our permission. Copyright law protects creative work and unauthorised copying is illegal. We appreciate your help.

OULTER Control for and the formation of the second second

# BLOCK OF THE MONTH

by Carolyn Forster page 83

#### **BAG TEMPLATES**

ACTUAL SIZE Includes seam allowances

handle placement ∢ join B to **BAG SIDE** (PART B) fold

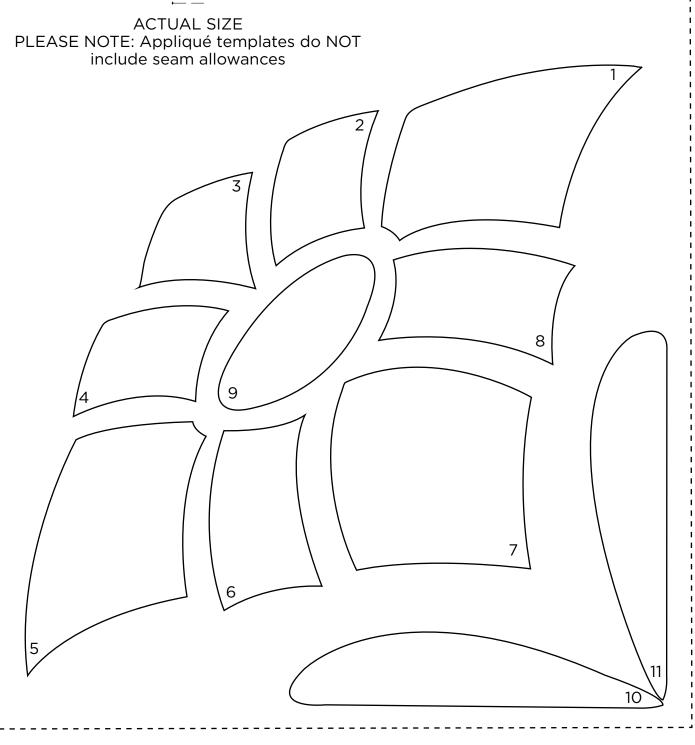
Thank you for making this project from Today's Quilter. The copyright for these templates belongs to the designer of the project. Please don't re-sell or distribute their work without permission. Please do not make any part of the templates or instructions available to others through your website or a third party website, or copy it multiple times without our permission. Copyright law protects creative work and unauthorised copying is illegal. We appreciate your help.

OULTER COLOR OF STORY'S

# SPRINGTIME SENSATION

by Lynne Edwards page 48

#### **APPLIQUÉ TEMPLATES**

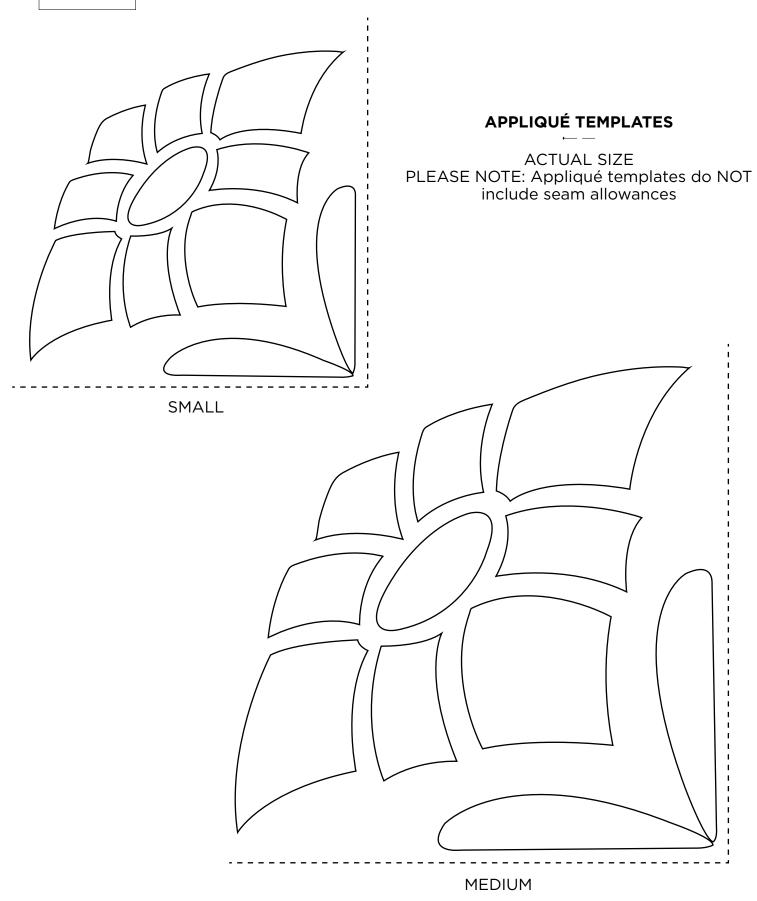


LARGE



### SPRINGTIME SENSATION

by Lynne Edwards page 48



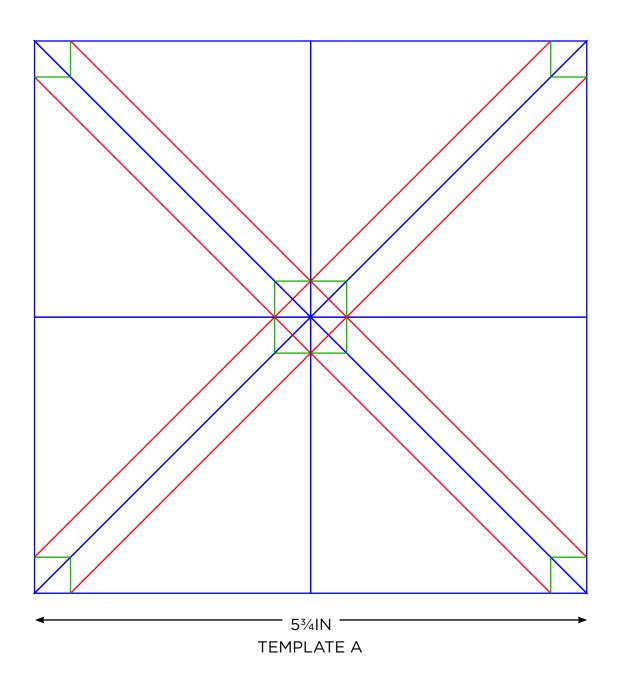


# VINTAGE MEDALLION

by Lynne Goldsworthy page 22

#### HST FOUNDATION PIECING TEMPLATES

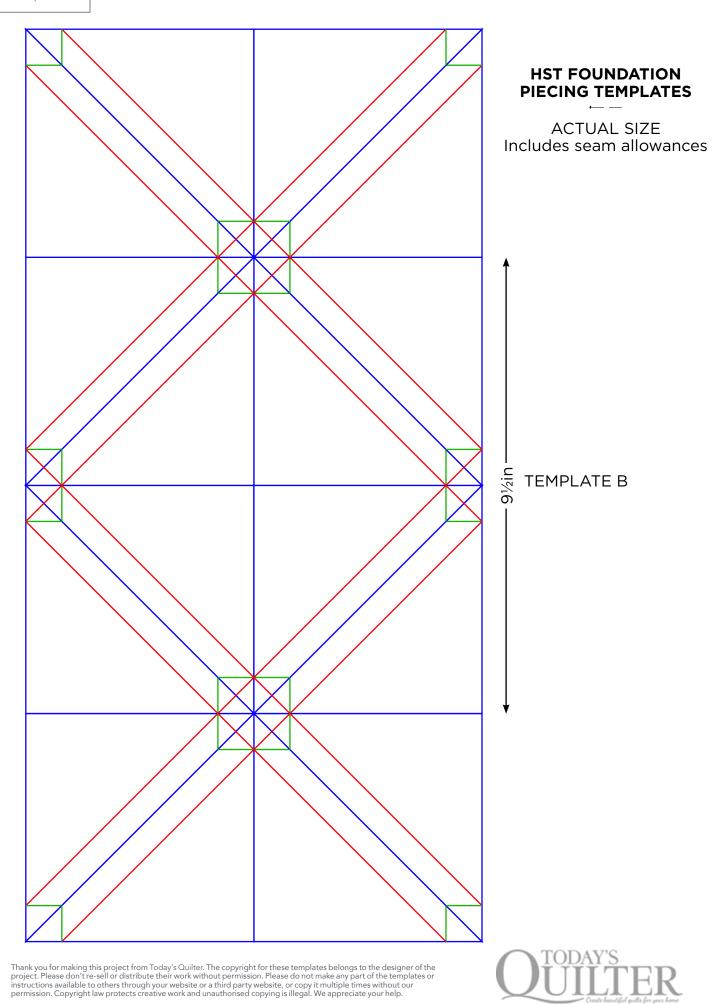
ACTUAL SIZE Includes seam allowances

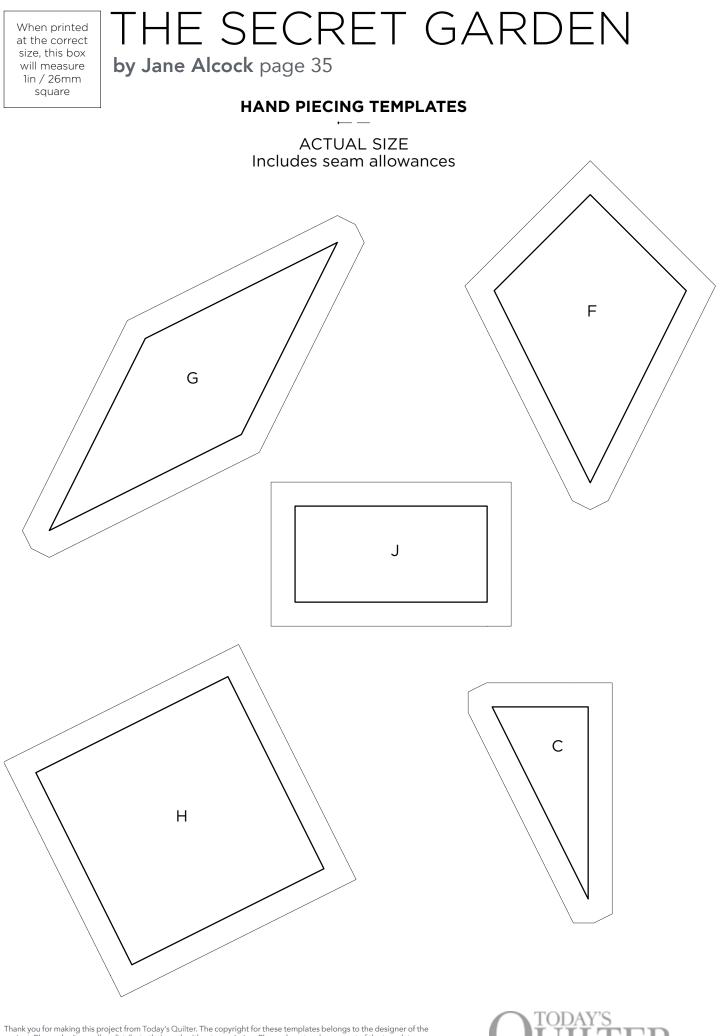




# VINTAGE MEDALLION

by Lynne Goldsworthy page 22





Thank you for making this project from Today's Quilter. The copyright for these templates belongs to the designer of the project. Please don't re-sell or distribute their work without permission. Please do not make any part of the templates or instructions available to others through your website or a third party website, or copy it multiple times without our permission. Copyright law protects creative work and unauthorised copying is illegal. We appreciate your help.

OULTER CULTURE For your how



by Jane Alcock page 35

#### HAND PIECING TEMPLATES

ACTUAL SIZE Includes seam allowances

