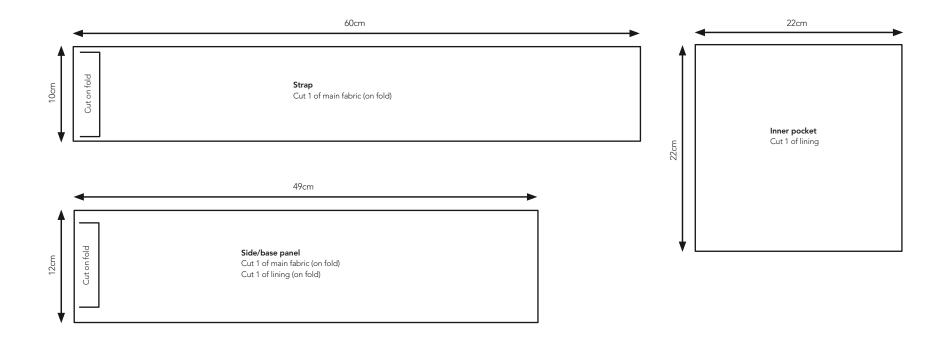


TEMPLATES ISSUE 10

## **MESSENGER BAG**

Jane Hughes

(TEMPLATE GUIDE. CUT TO SPECIFIED SIZE)

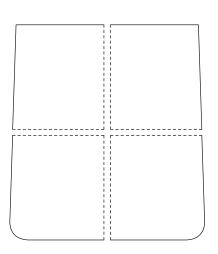


This project is by Jane Hughes aka littleteawagon teawagontales.blogspot.com



## **MESSENGER BAG**

Jane Hughes




We've divided the templates for this bag up so that you can print them at 100%. SImply cut the template sections out and join the parts together as shown above before using with your fabric

> Front/back of bag Cut 2 of main fabric Cut 2 of lining fabric

This project is by Jane Hughes aka littleteawagon

teawagontales.blogspot.com



# MESSENGER BAG Jane Hughes

This project is by Jane Hughes aka littleteawagon teawagontales.blogspot.com



## MESSENGER BAG Jane Hughes Front pocket Cut 1 of main fabric


This project is by Jane Hughes aka littleteawagon teawagontales.blogspot.com

Thank you for downloading this project from Mollie Makes. The copyright in this project belongs to our lovely designers and to Future Publishing Limited. We've worked hard to create projects for you to make and love, so please don't re-sell or distribute our work without permission from Mollie Makes. We don't mind if you make a copy for a friend but please respect everyone's hard work and do not make any part of this PDF available to others through your website or a third party website, or copy it multiple times without our permission. Please pass on this information if you make a copy for a friend. Copyright law protects creative work and unauthorised copying is illegal. We appreciate your help.



## **CACTUS PINCUSHION**

### Louise Evans aka Felt Mistress



This project is by Louise Evans aka Felt Mistress feltmistress.com

Mollie MAKES 6 www.molliemakes.com