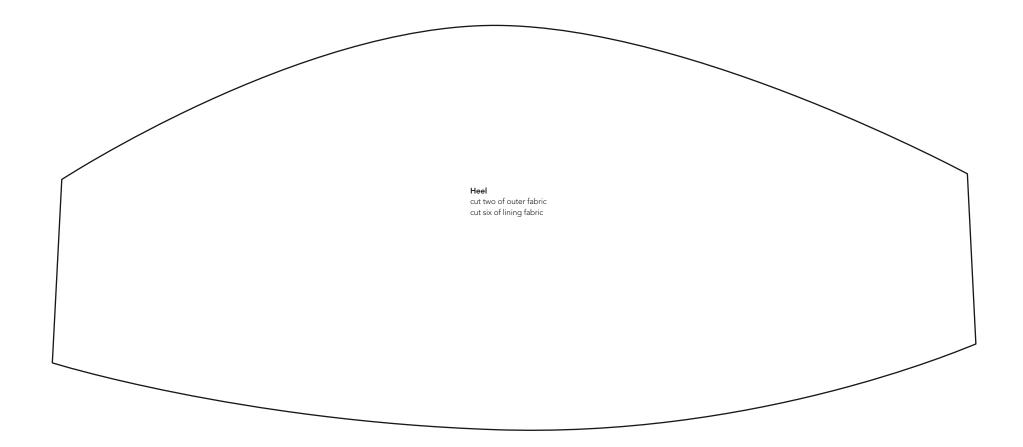


TEMPLATES ISSUE 13


Thank you for downloading this project from Mollie Makes. The copyright in this project belongs to our lovely designers and to Future Publishing Limited. We've worked hard to create projects for you to make and love, so please don't re-sell or distribute our work without permission from Mollie Makes. We don't mind if you make a copy for a friend but please respect everyone's hard work and do not make any part of this PDF available to others through your website or a third party website, or copy it multiple times without our permission. Please pass on this information if you make a copy for a friend. Copyright law protects creative work and unauthorised copying is illegal. We appreciate your help.

Mollie MAKES 2 www.molliemakes.com





SLIPPER BOOTS

Susan Wasinger

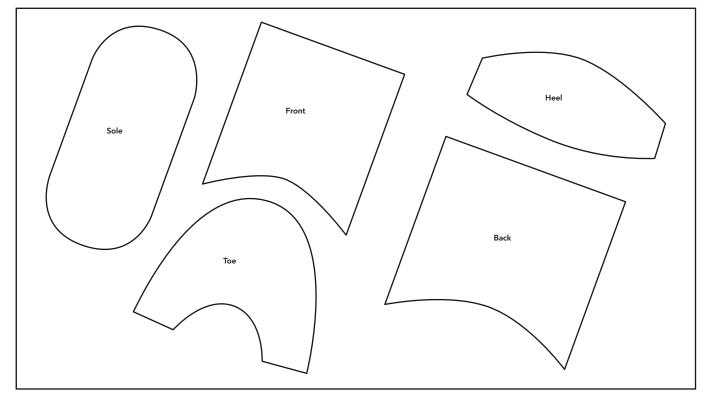




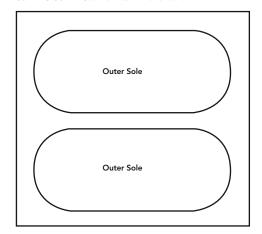


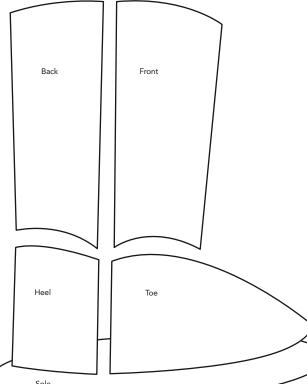


CUTTING GUIDE: Cut 6 of each piece in lining fabric, cut 2 of each piece in outer fabric



CUTTING GUIDE: Cut one of each in sole fabric





PUTTING YOUR BOOT TOGETHER Use this diagram for reference only. Do not use as a template.

