

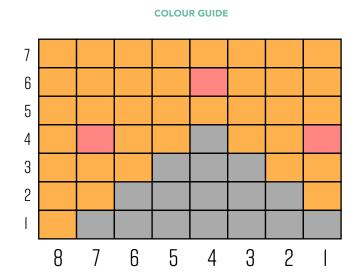
## TEMPLATES ISSUE 99

Thank you for making this project from Mollie Makes. We have requested specific permission from designers so that you can recreate and sell selected projects from this issue on the following conditions. Just look for this icon. You can individually hand-make as many as you wish of our labelled projects, to sell either for yourself, your local event or to raise money for charity. You cannot sell in shops (online or otherwise) and you cannot go into mass production, which means you cannot manufacture in large quantities, especially by machine. Selling photocopies of any part of this magazine, its kits or supplements is prohibited. We don't mind if you make a copy of the templates for a friend but please do not make any part of the templates or instructions available to others through your website or a third party website, or copy it multiple times without our permission. Please respect one another's copyright.



BY EMMA LOIS PAGE 76



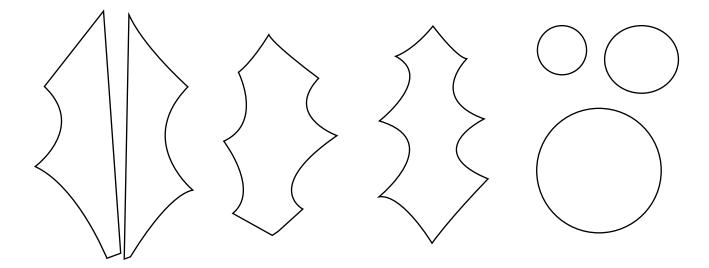








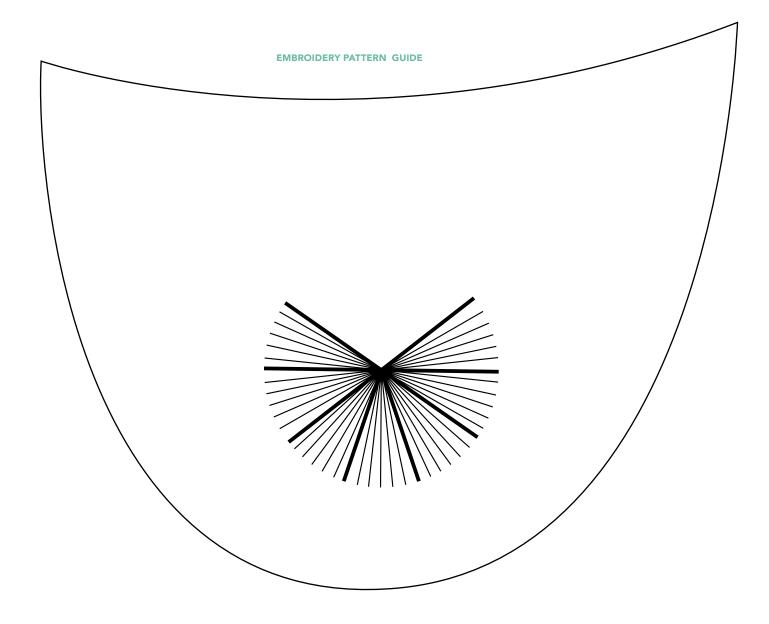
## **CUTTING GUIDES**







BY JENNY BLAIR PAGE 85

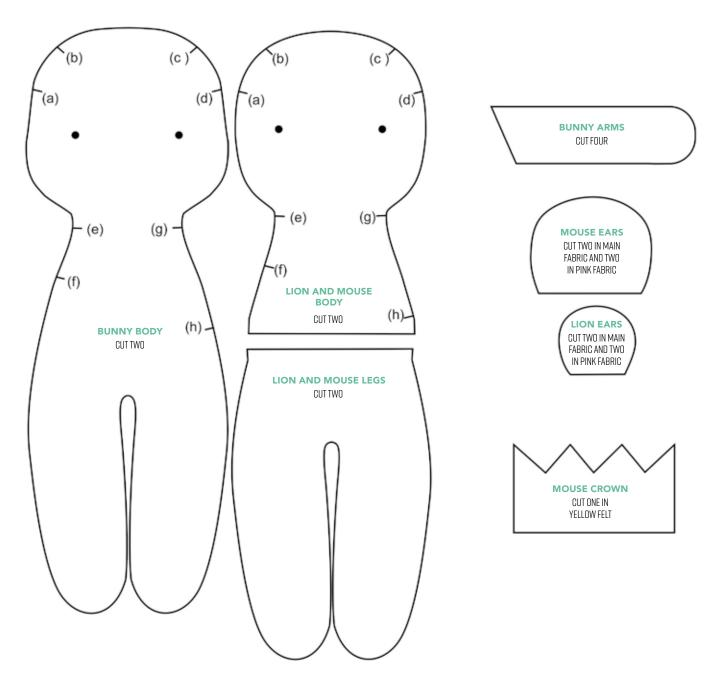






## **HEIRLOOM SOFTIES**

BY ANABELLA CAHWJE PAGE 18







**HEIRLOOM SOFTIES** BY ANABELLA CAHWJE PAGE 18 LION AND MOUSE **LION AND ARMS MOUSE HANDS CUT FOUR CUT FOUR** BUNNY COLLAR CUT ONE IN FAUX FUR CAPE COLLAR CUT ONE IN FLEEGE CAPE CUT ONE IN PATTERNED COTTON **LION AND MOUSE SHIRT BUNNY GARMENT CUT TWO CUTTWO BUNNY SKIRT BUNNY EARS** CUT TWO IN POLKA DOT TULLE AND ONE IN PLAIN TULLE CUT TWO IN MAIN FABRIC AND TWO IN PATTERNED FABRIC **LION HAT 1** CUT ONE IN RED FELT **WAND STAR** LION HAT TOP CUT ONE IN GOLD FOIL FELT CUT ONE IN RED FELT **LION HAT 2 CUT ONE IN NAVY FELT** 



